IHE.ITI.PIXM\Volume 1:41 - FHIR v4.0.1

http://hl7.org/fhir

The *Patient Identifier Cross-reference for Mobile (PIXm) Profile* provides RESTful transactions for mobile and lightweight browser-based applications to create, update and delete patient records in a Patient Identifier Cross-reference Manager and to query the Patient Identifier Cross-reference Manager for a patient's cross-domain identifiers.

The PIXm Profile requires the Patient Identifier Cross-reference Manager to implement rules and algorithms to cross-reference patient records from different domains. These rules/algorithms are not specified by this profile.

The HTTP RESTful transactions in PIXm are an alternative to the transactions defined in the \underline{PIX} and \underline{PIXV}_3 profiles.

This profile does not assume the Patient Identifier Cross-reference Manager to have the ability to act as a full-fledged HL7[®] FHIR[®] server. PIXm transactions can be used to provide a RESTful interface to a PIX or PIXV3 Patient Identifier Cross-reference Manager without providing other FHIR services.

The figure below shows the actors directly involved in the PIXm Profile and the relevant transactions between them.

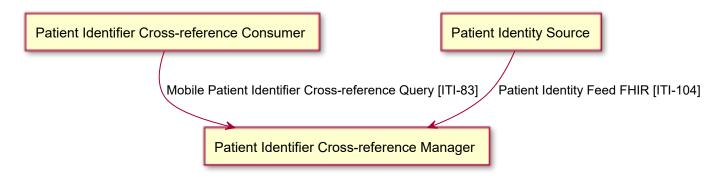


Figure: 1:41.1.1-1: PIXm Actor Diagram

Table 1:41.1.1-1 lists the transactions for each actor directly involved in the PIXm Profile. To claim compliance with this profile, an actor shall support all required transactions (labeled "R") and may support the optional transactions (labeled "O").

Initiator or

Table 1:41.1.1-1: PIXm Profile - Actors and Transactions

Actors	Transactions	Responder	Optionality	Reference
Patient Identity Source	Patient Identity Feed FHIR [ITI-104]	Initiator	R	<u>ITI TF-2:</u> 3.104
Patient Identifier Cross-reference Consumer	Mobile Patient Identifier Cross-reference Query [ITI-83]	Initiator	R	<u>ITI TF-2:</u> 3.83
Patient Identifier Cross-reference Manager	Mobile Patient Identifier Cross-reference Query [ITI-83]	Responder	R	<u>ITI TF-2:</u> 3.83

Actors	Transactions	Initiator or Responder	Optionality	y Reference
	Patient Identity Feed FHIR [ITI-104]	Responder	R	<u>ITI TF-2:</u> 3.104

Note: The Patient Identity Feed FHIR [ITI-104] and the Mobile Patient Identifier Cross-reference Query [ITI-83] transactions defined in this profile correspond to the transactions used in the PIX and PIXV3 Profiles (ITI TF-1: 5 and 23) and provide similar functionality.

1:41.1.1 Patient Identity Source

The Patient Identity Source is the producer and publisher of patient identity data.

The following CapabilityStatements define the Actor capabilities

• Patient Identity Source

For a given Patient Identifier Domain there shall be one and only one Patient Identity Source Actor, but a given Patient Identity Source may serve more than one Patient Identifier Domain.

1:41.1.1.2 Patient Identifier Cross-reference Consumer

The Patient Identifier Cross-reference Consumer queries the patient ID lists from the Patient Identifier Cross-reference Manager.

The following CapabilityStatements define the Actor capabilities

• Patient Identifier Cross-reference Consumer

1:41.1.1.3 Patient Identifier Cross-reference Manager

The Patient Identifier Cross-reference Manager manages patient identity data from different domains and cross-references patient identity data from different domains for the same patient.

The following CapabilityStatements define the Actor capabilities

• <u>Patient Identifier Cross-reference Manager</u> to the specific requirements of <u>ITI-83</u> and expected actions and Patient Resource constraints of <u>ITI-104</u>.

1:41.2 PIXm Actor Options

Options that may be selected for each actor in this profile, if any, are listed in the Table 1:41.2-1. Dependencies between options when applicable are specified in notes.

Table 1:41.2-1: PIXm Actors and Options

Actor	Option Name	Reference
Patient Identity Source	Remove Patient	<u>1:41.2.1</u>
Patient Identifier Cross-reference Consumer	No options defined	l
Patient Identifier Cross-reference Manager	Remove Patient	<u>1:41.2.1</u>

1:41.2.1 Remove Patient

This option enables environments to implement a Patient Identifier Cross-referencing including the removal of patient identity data in an interoperable manner.

A Patient Identity Source that supports this option shall implement the Patient Identity Feed FHIR [ITI-104] Remove Patient message defined in <u>ITI TF-2: 3.104.4.3</u>.

A Patient Identifier Cross-reference Manager that supports this option shall implement the Patient Identity Feed FHIR [ITI-104] Remove Patient message defined in <u>ITI TF-2: 3.104.4.3</u>.

A Patient Identifier Cross-reference Manager that supports this option shall claim the support of the Patient Identity Feed FHIR [ITI-104] Remove Patient message in the actors <u>Capability</u> Statement.

1:41.3 PIXm Required Actor Groupings

Table 1:41.3-1: PIXm - Required Actor Groupings

PIXm Actor	Actor to be grouped with	Reference	Content Bindings Reference
Patient Identity Source	None		
Patient Identifier Cross-reference Consumer			
Patient Identifier Cross-reference Manager	None		

1:41.4 PIXm Overview

The **Patient Identifier Cross-referencing for mobile Profile (PIXm)** is intended to be used by lightweight applications and mobile devices present in a broad range of healthcare enterprises (hospital, a clinic, a physician office, etc.).

It provides RESTful interfaces for Patient Identity Source actors to feed, update and delete patient identity data as FHIR patient resources managed by the Patient Identifier Cross-reference Manager actor, a cross-reference query of patient identifiers from multiple Patient Identifier Domains assigned to the same patient person by the Patient Identifier Cross-reference Manager.

1:41.4.1 Concepts

This profile uses RESTful transaction and FHIR patient resources for the Patient Identity Feed FHIR [ITI-104] and Mobile Patient Identifier Cross-reference Query [ITI-83] transactions performed by the Patient Identifier Cross-reference Source and Manager actors.

The Patient Identifier Cross-reference Manager will cross-reference the patient identity data from the different domains when it receives Patient Identity Feed FHIR [ITI-104] transactions, but it may also provide other triggers (e.g., manual linking or unlinking in case when the rules and algorithms go wrong).

This profile does not specify the rules and algorithm applied by the Patient Identifier Cross-reference Manager actor to cross-reference the patient identity data from different domains.

The requirements on Patient Identifier Domain as defined for the <u>PIX profile</u> apply also for this profile. See <u>ITI TF-1 Figure 5-1</u> and accompanying text.

This profile does not address issues related to building "golden records" or verified patient identity data. Patient Identifier Cross-reference Managers may add business functionality to support "golden records" or verified patient identity data and register them with the Patient Identifier Cross-reference Manager patient domain / assigning authority.

This profile does not define a new transaction for publishing the supported elements, codes and

constraints. This profile requires the Patient Identifier Cross-reference Manager to publish the supported elements, codes and constraints it has implemented to support its cross-referencing as part of a FHIR CapabilityStatement.

1:41.4.2 Use Cases

This section contains informative use-cases, and is not exhaustive.

1:41.4.2.1 Multiple Identifier Domains within a Single Enterprise

This use-case has two Patient Identifier Domains

- 1. Intensive Care domain
- 2. Main Hospital domain

Intensive Care domain		
MC-123	Alice	
MC-234	Bob	
MC-345	Charlie	

Main Hospital domain		
007	Alice	
098	Bob	
111	Charlie	
112	Charles	

Figure 1:41.4.2.1-1: Use-case 1 example Patient Identity Domains

1:41.4.2.1.1 Use Case Description

A clinician in the Intensive Care Unit at General Hospital is reviewing a patient chart on the Intensive Care information system and wishes to review or monitor the patient's glucose level, which is included in a laboratory report stored in the hospital's main laboratory system. The Intensive Care system needs to map its own patient ID, which it generates internally, to the patient's medical record number (MRN), which is generated from the hospital's main patient registration system and is used as the patient identity by the laboratory system. In this case the Intensive Care system is essentially in a different identifier domain than the rest of the hospital since it has its own notion of patient identity.

In this scenario, the hospital's main patient registration system (acting as a Patient Identity Source) would provide a Patient Identity Feed **[01]** (using the patient's MRN as the identifier) to the Patient Identifier Cross-reference Manager. Similarly, the Intensive Care system would also provide a Patient Identity Feed **[03]** to the Patient Identifier Cross-reference Manager using the internally generated patient ID as the patient identifier and providing its own unique identifier domain identifier.

When the Patient Identifier Cross-reference Manager receives the Patient Identity Feed transactions, it performs its internal logic **[02]** and **[04]** to determine which patient identifiers can be cross referenced as representing the same patient person based on the information included in the Feed transactions it has received. The cross-referencing process (algorithm, human decisions, etc.) is performed within the Patient Identifier Cross-reference Manager and is outside the scope of IHE.

The Intensive Care system wants to get lab information associated with a patient that the Intensive Care system knows as patient ID = MC-123. Using its own patient ID = MC-123, requests that PIXm Manager return the patient's ID in the Main Hospital domain [05]. Having previously cross-referenced this patient with a patient known by medical record number (e.g., 007) in the Main Hospital Domain [04], the PIXm Manager returns that identifier for the patient. The Intensive Care system is now able to request laboratory results via MHD [06], using the Patient Identifier in the Main Hospital Domain. The lab system finds lab documents and returns them to the Intensive Care system.

1:41.4.2.1.2 Process Flow

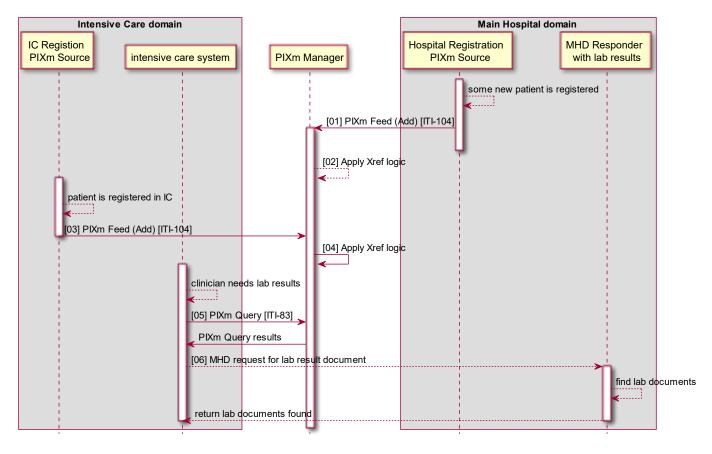


Figure 1:41.4.2.1.2-1: Multiple ID Domains Process Flow

Note: The transactions shown with dotted lines are not part of this profile and included for illustration purposes only.

1:41.4.2.2 Update patient identity data in Multiple Identifier Domains

This use-case shows the PIXm process when an existing patient has updates to her identifying attributes (identifiers, demographics, contacts, etc).

1:41.4.2.2.1 Use Case Description

The Main Hospital patient registration system initially added a patient's identity data to the Patient Identity Cross-reference Manager when the patient first entered the hospital for treatment **[01]**.

During a subsequent visit, the registration system detects that the patient's demographic data should be updated to reflect changes in contact data. The Main Hospital registration system sends na update message to the Patient Identifier Cross-reference Manager using the Mobile Patient Identity Feed [ITI-104] transaction [07].

When the Patient Identifier Cross-reference Manager receives the Patient Identity Feed transaction, it updates the identity information for the patient. Depending on whether its internal logic uses contact data **[08]**, the update may trigger the PIXm Manager to cross-reference in order to determine which patient identifiers of other identifier domains represent the same person person.

1:41.4.2.2.2 Process Flow

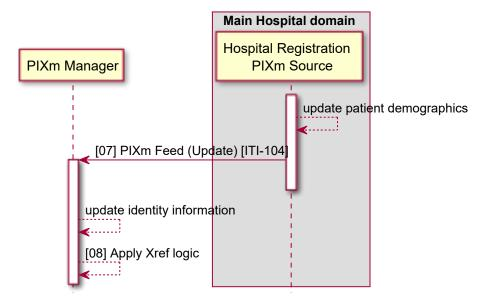


Figure 1:41.4.2.2-1: Update patient identity data in Multiple ID Domains Process Flow

Note: The transactions shown with dotted lines are not part of this profile and included for illustration purposes only.

1:41.4.2.3 Resolve duplicate patient identity data in Multiple Identifier Domains

When a Source determines that two patient identities exist for the same person, the Source merges/links the identities (and data), and then notifies the PIXm Manager.

1:41.4.2.3.1 Use Case Description

The Main Hospital patient registration system had initially added patient identity data to the PIXm Manager for both *Charlie* **111 [01]** and *Charles* **112 [01]** to the Patient Identity Cross-reference Manager.

After treatment, the registration system detects that *Charles* **112** was previously registered as *Charlie* **111**. For example the *Charles* patient identity created on this episode may have had a typo in name, or different contact data). The registration system marks the *Charles* patient identity data as duplicate, with preference for *Charlie* within the Main Hospital domain.

The registration system sends a Resolve Duplicate message to the Patient Identifier Cross-reference Manager using the Mobile Patient Identity Feed [ITI-104] transaction **[09]**. This transaction tells the PIXm Manager that the *Charles* **112** should be subsumed with preference for *Charlie* **111**.

The PIXm Manager can now do further cross-referencing using internal logic [10].

1:41.4.2.3.2 Process Flow

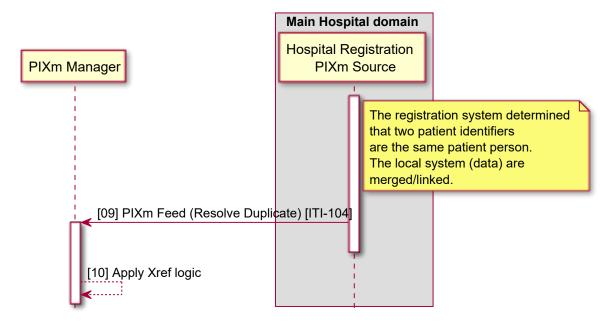


Figure 1:41.4.2.3.2-1: Resolve duplicate patient identity data in Multiple ID Domains Process Flow

Note: The transactions shown with dotted lines are not part of this profile and included for illustration purposes only.

1:41.5 PIXm Security Considerations

The PIXm profile provides query for identity cross-references, and feed of identity with demographics. Thus the transactions carry the risk that an inappropriate client or user queries information that should not be disclosed, or changes information that should not be changed by that client or user.

Actors in PIXm may be grouped with an <u>Audit Trail and Node Authentication (ATNA)</u> Secure Node or ATNA Secure Application Actor. This grouping enables the Patient Identifier Cross-reference Manager to have policies that only highly trusted systems can communicate and that all changes are recorded in the audit log.

Actors in PIXm may be grouped with an <u>Internet User Authorization (IUA)</u> Authorization Client or Resource Server as appropriate; with the <u>ATNA - STX: HTTPS IUA Option</u>. This grouping will enable more fine grain service side access control and more detailed audit logging. There are additional requirements and functionality enabled through scope definitions that are transaction specific. See the Security Considerations sections of the PIXm-defined transactions for guidance on scope definition when grouped with IUA actors.

Actors are expected to follow the recommendations and requirements found in <u>ITI TF-2:Appendix</u> <u>Z.8 "Mobile Security Considerations"</u>.

Actors have requirements in the <u>ITI-83 Security Considerations Section</u> and <u>ITI-104 Security</u> Considerations Section.

1:41.6 PIXm Cross Profile Considerations

1:41.6.1 Use with PIX and PIXV3 Profile

The Patient Identifier Cross-reference Manager from PIXm can be grouped with either PIX or PIXV3 Patient Identifier Cross-reference Consumer and Source to proxy the Mobile Patient Identifier Cross-reference Query [ITI-83] and Patient Identity Feed FHIR [ITI-104] transactions

to the more traditional PIX and PIXV3 Query and Feed transactions, thus acting as a proxy to the Patient Identifier Cross-reference Manager that wants to enable RESTful transactions. Note that PIX and PIX V3 Source Actors do not have a corresponding Remove Patient Option.

1:41.6.2 Use with the Internet User Authorization (IUA) Profile

The IUA Profile provides support for user authentication, app authentication, and authorization decisions. When PIXm actors are grouped with IUA actors there are additional security and privacy functionality enabled by this grouping. There are additional requirements and functionality enabled through scope definitions that are transaction-specific. See the Security Considerations sections of the PIXm-defined transactions for guidance on scope definition when grouped with IUA actors.

8 of 8